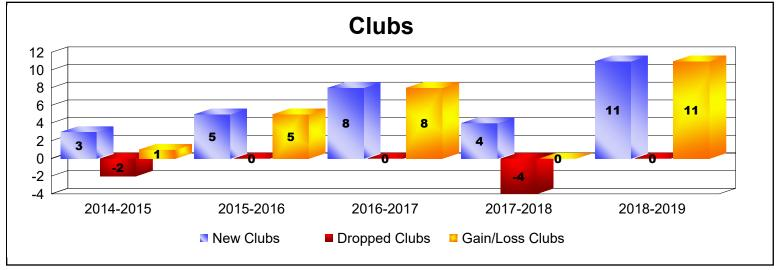
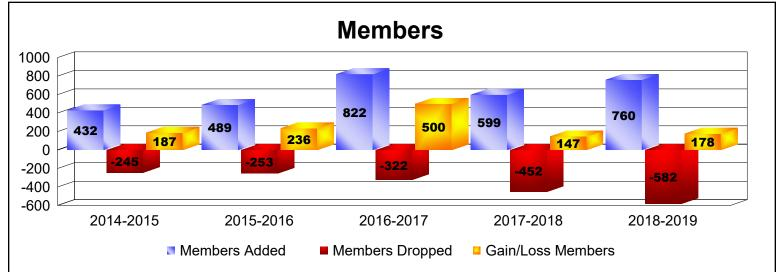
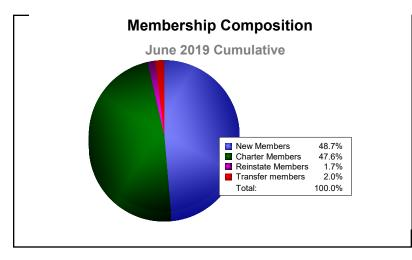
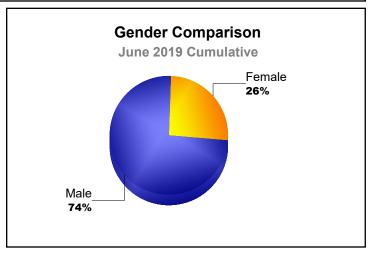
District 308 B2 As of June 2019 Cumulative

Year	New Clubs	Dropped Clubs	Gain/ Loss Clubs	New Members	Charter Members	Reinstate Members	Transfer Members	Total Member Added	Total Members Dropped	Gain/ Loss Members
2014-2015	3	-2	1	266	110	50	6	432	-245	187
2015-2016	5	0	5	325	147	8	9	489	-253	236
2016-2017	8	0	8	539	268	10	5	822	-322	500
2017-2018	4	-4	0	419	129	43	8	599	-452	147
2018-2019	11	0	11	370	362	13	15	760	-582	178
Average	6	-1	5	384	203	25	9	620	-371	250









MBR0065 Page 1 of 1 10/23/2019 1:29:18PM